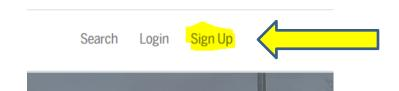
HOW TO APPLY FOR AN ONLINE PERMIT

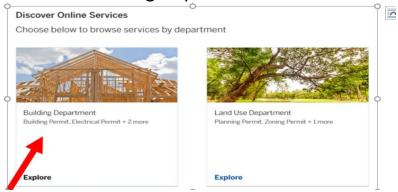
- Go To the Building Department website: https://www.brookfieldct.gov/building-department
- Click on "ONLINE PERMIT CENTER"



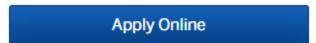
• Create an account with your email and a password or sign in with your existing password.



Go to the Building Department



• Click Apply on line in the top right side of the screen



HOW TO APPLY FOR AN ONLINE PERMIT

 Click on appropriate permit type IE: Building Permit, Electrical Permit, Plumbing Permit, or Mechanical Permit—See Screen Shot below

Welcome to the Building Department! Please click on each category below for a quick list of items you may need a permit for. This list is incomplete and you should contact the Building Dept. if you are unsure or if you do not know which category to use. You may be asked to submit additional attachments at the end of these application(s). Please see our our Downloadable Forms & Documents for additional attachments. Subcontractors, If you are signing onto a job, please contact the General Contractor and have them either give you "Guest Access" or have them add you onto the permit. Please be sure to give them a letter of authorization authorizing them to add you to the permit.** **As per State Statute § 20-338b, you cannot use somebody else's license on a permit unless you have their written permission to do so. Apply Online **Building Permit** Select **Electrical Permit** Select Select appropriate Mechanical Permit Select permit type **Plumbing Permit** Select

- Verify the Owner and Applicant Information
- Go to "PERMIT INFO" and click on the drop down boxes with the appropriate information. Only a small portion of the permit info is displayed here:
- Follow the prompts.

Building Department / Mechanical Permit

Mechanical Permit

HOW TO APPLY FOR AN ONLINE PERMIT



- Continue to Follow the prompts
- At the end you may be required to upload documents such as zoning information, workers compensation, construction plans etc.